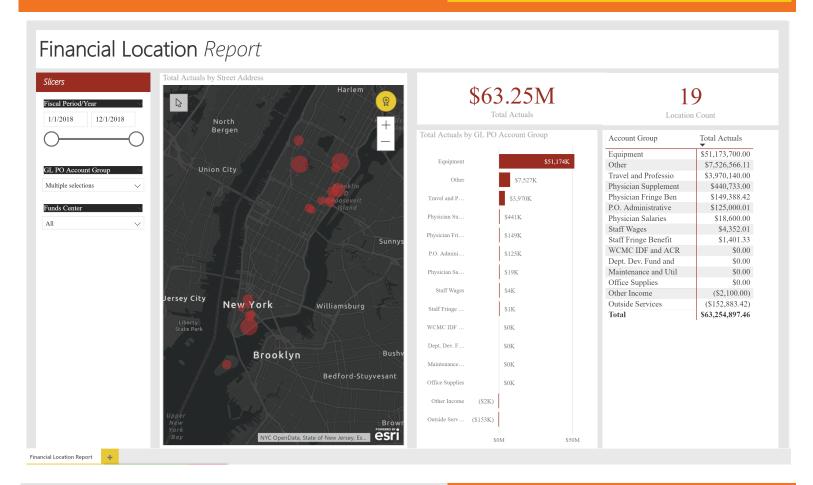
Microsoft Power BI Data Analysis and Reporting Tool

- Interactive reports
- Self service reporting and analytics
- Create appealing charts and dashboards
- Prep and model your data with ease
- Filter at a visual, page, or report level
- Author for everyone, anywhere





Use Power BI Today!

You can start using the tool today with a Windows 10 device.

Download Power BI Desktop

https://powerbi.microsoft.com/en-us/get-started/

Learn how to use Power BI from: Microsoft

https://docs.microsoft.com/en-us/power-bi/guided-

learning/

Lynda

https://www.lynda.com/Power-BI-tutorials/Power-BI-Essential-Training/688534-2.html?org=weill.cornell.edu

Available today

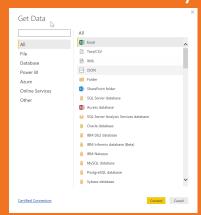
With the free version you will be able to connect to hundreds of data sources, model and transform the data, and analyze and build reports with custom visualizations

Coming Soon

- Powerful Report collaborations and sharing
- Interactive visualizations for web and mobile
- Web version

Microsoft Power BI Features

Data Connectivity



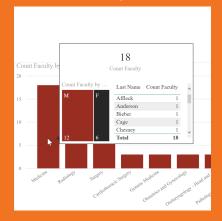
- Easily Connect to a large number of data sources
- Data review and cleansing
- Pulling data directly from web with just a URL

Design



- Visualize data quickly
- Variety of Charts and views to display the data
- Easily customizable

Analyze



- Linked fields to directly view details from charts
- Understand multiple dimensions of specific fields

Learn More!

BI Quick Tips

- 1-3 minute videos highlighting a tip or a feature
- Sent to your email every other Wednesday
- · Also available in Helpfiles



BI job aids in Helpfiles

- 1) Connect to the WCM network
- 2) Type the URL
 - http://helpfiles.med.cornell.edu
- 3) Enter your CWID and password
- 4) Click ITS Training Library
- 5) Click Weill Business Gateway
- 6) Click BI Reporting



Traveling Training

You can request a training session for you or your group by emailing to:

wbg-training@med.cornell.edu

